ETH zürich



The Grimsel in-situ stimulation project

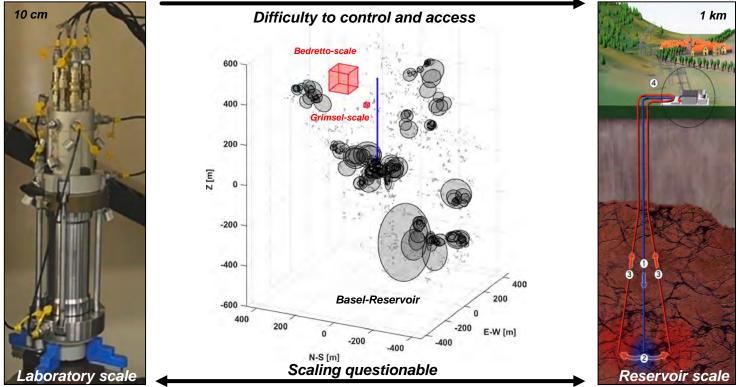
on the seismo-hydro-mechanical response during hydraulic stimulation tests

Joseph Doetsch, Florian Amann, Valentin Gischig, Mohammadreza Jalali, Hannes Krietsch, Linus Villiger, Nathan Dutler, Bernard Brixel, Keith Evans, Benoît Valley, Stefan Wiemer, Hansruedi Maurer, Martin Saar, Thomas Driesner, Simon Loew, Domenico Giardini

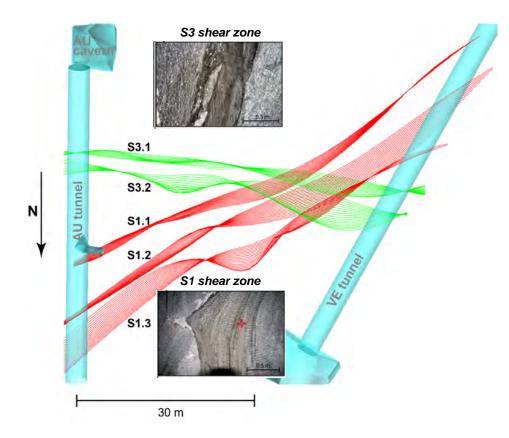


Why do we need in-situ experiments?

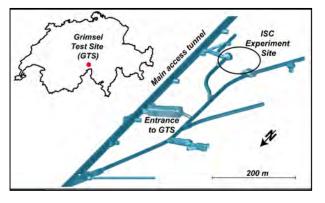
Main research question: How can we create an efficient heat exchanger while keeping the risk of induced earthquakes at acceptable levels?



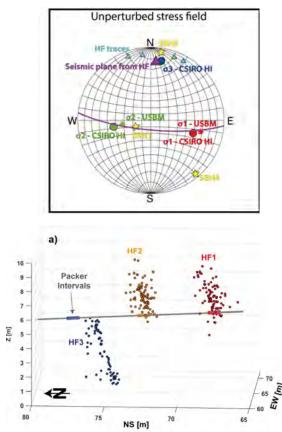
Grimsel Test Site and the In-situ Stimulation Experiment



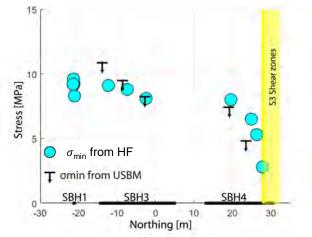




Preparation: in-situ stress measurements



Krietsch 2018, RMRE; Gischig 2018, Solid Earth; Jalali 2018, GRL

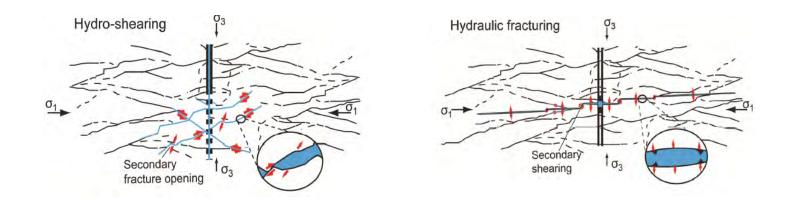


- Stress field influenced by topography
- Stress field is heterogeneous with σ₃ reducing towards shear zone
- Combination of methods important (overcoring, hydraulic fracturing with seismic monitoring)



Stimulation concept

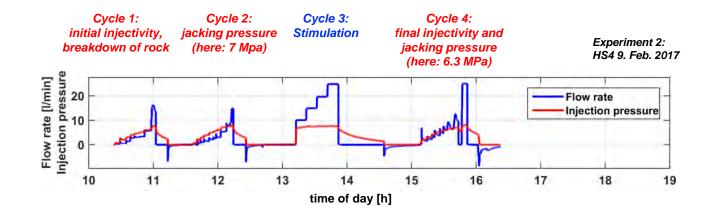
• 6 Hydroshearing (HS) experiments (Feb. 2017), 6 Hydrofracturing (HF) experiments (May 2017)



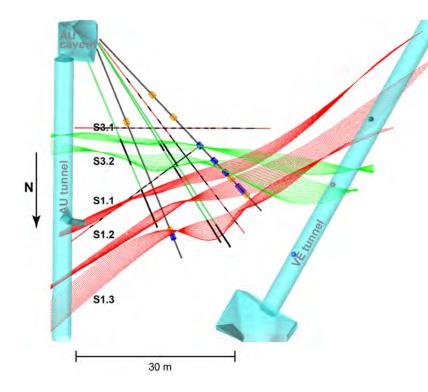


Stimulation concept

- 6 Hydroshearing (HS) experiments (Feb. 2017), 6 Hydrofracturing (HF) experiments (May 2017)
- Standardized injection protocol (one each for HS and HF)
- Injected volume ~ 1 m³ in each experiment
- Variability in observations due to geology, not injection strategy



Stimulation experiments: Injection and observation setup



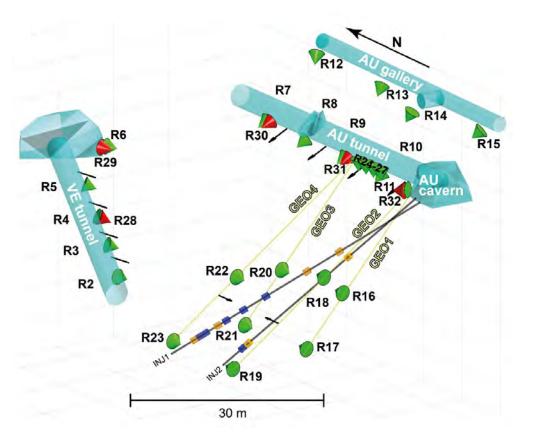
6 Hydroshearing intervals 6 Hydrofracturing intervals

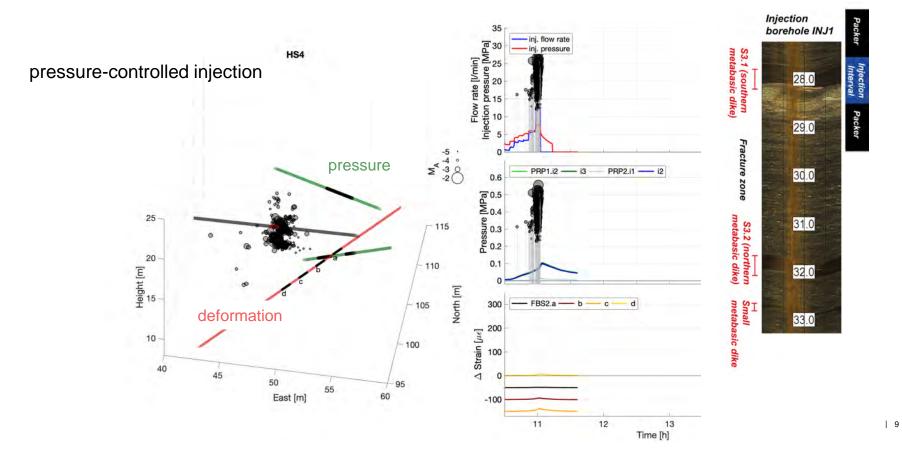
60 Strain sensors 3 Tilt sensors

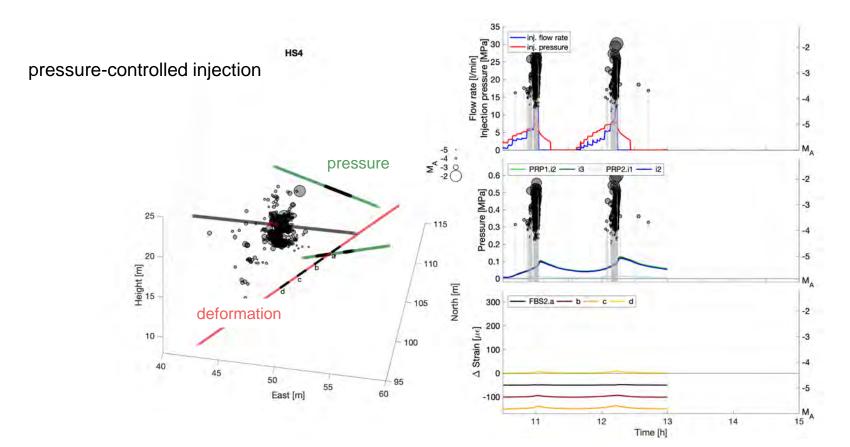
8 Pressure observation intervals

Seismic monitoring

- 26 AE sensoren (8 in boreholes)
- 5 accelerometers
- 20'824 detected microseismic events
- 5'456 manually picked and located events
- Location accuracy: 0.5 m
- Magnitude range Mr –4.0 to –1.5







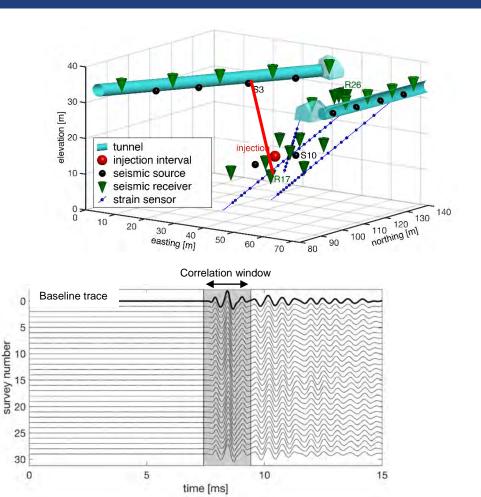
| 10


rate-controlled injection

rate-controlled injection

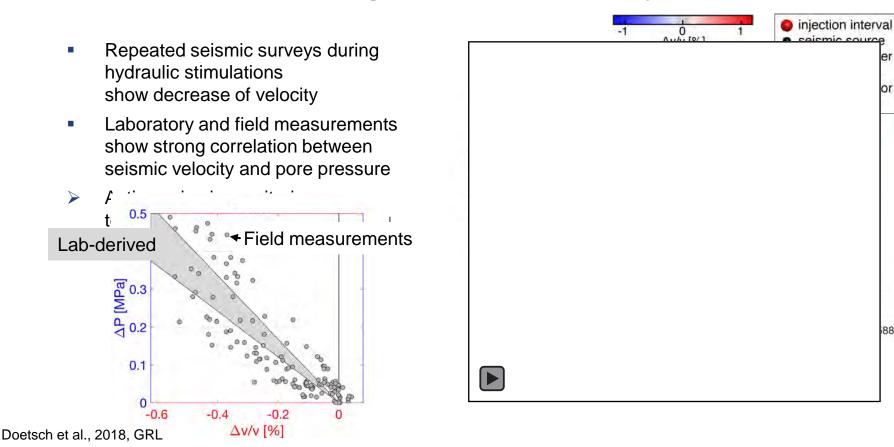
Active seismic monitoring

- Repeated surveys (every ~10 min) using 10 sources
- Highly repeatable signals
- Correlation analysis to extract variation in first arrivals





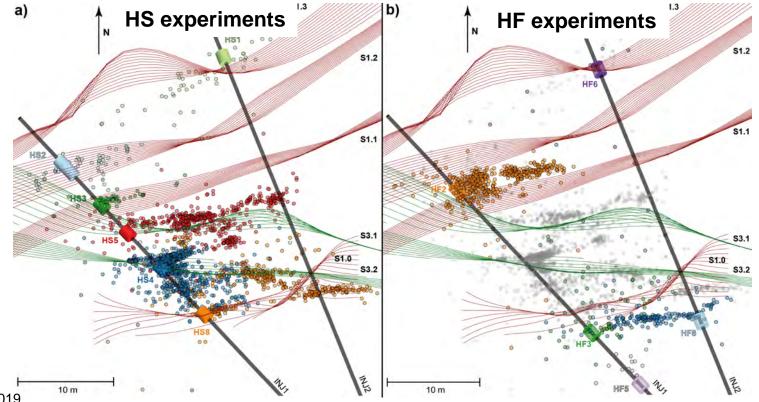
Pressure monitoring from seismic velocity observations



8800

or

Seismicity of all twelve experiments

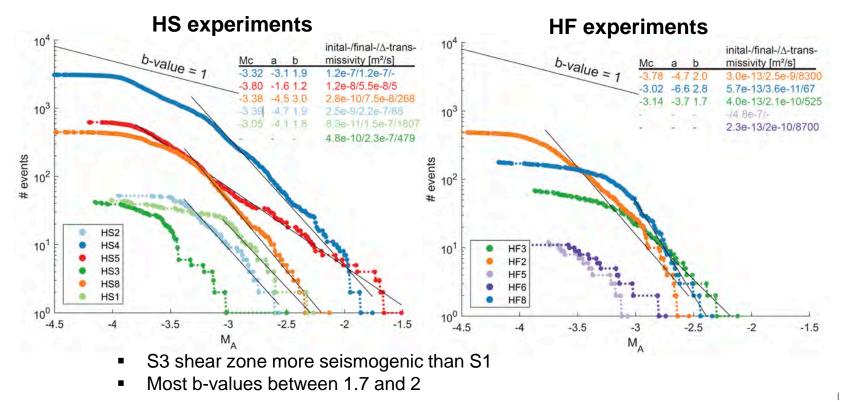


Villiger et al., 2019

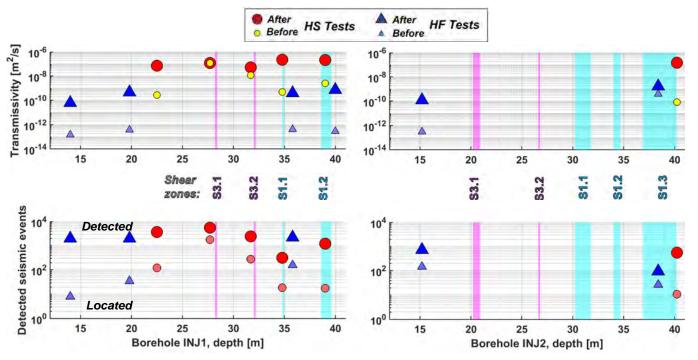
| 15

ETH zürich

Frequency magnitude distributions



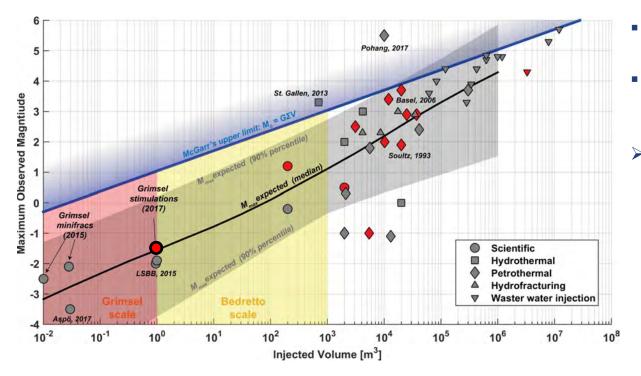
Change in hydraulic properties



- Transmissivity increase by factor of 1 to 1000
- Final transmissivity similar for all HS experiments
- Final transmissivity of all HF experiments much smaller than for HS

ETH zürich

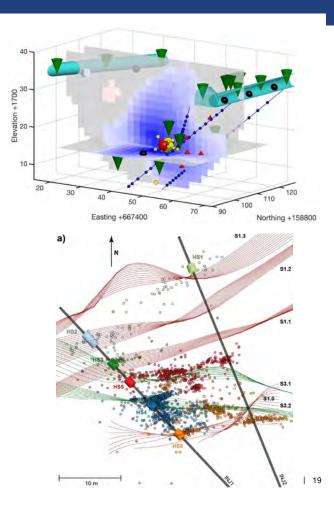
Seismic hazard and maximum magnitude



- Maxiumum magnitude of M = -1.5
- Maximum expected magnitude ≈ maximum observed magnitude
- New data in scale with few previous experiments

Summary Grimsel ISC

- Scaled 20-m experiment allows monitoring with high level of detail
- Successful hydraulic stimulations with high increase in transmissivity
- Strong correlation between shearing and increase in transmissivity
- Negative correlation between seismicity and transmissivity/shearing
- Complex interplay between hydraulic fracturing and hydraulic shearing
- Pressure propagation: linear, non-linear and channelized flow observed during stimulations
- Active seismic observations allow pressure monitoring

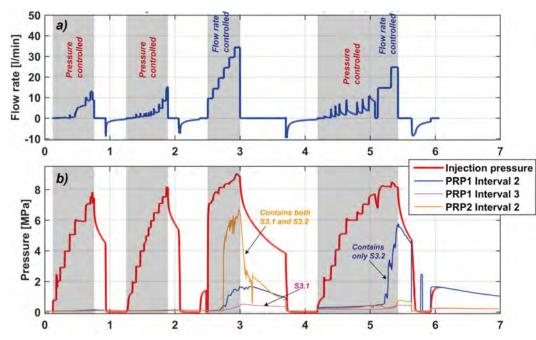


ETHzürich

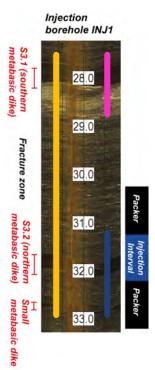


ETH zürich

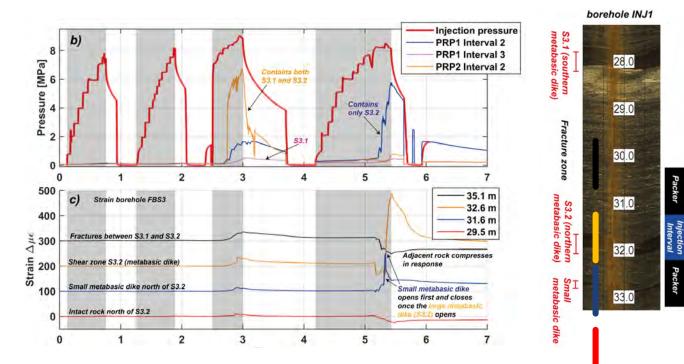
Example hydroshearing experiment: pressure propagation



- Pressure pulses observed (only in this experiment)
- Strongly heterogeneous, channelized flow
- Flow paths changing during experiment

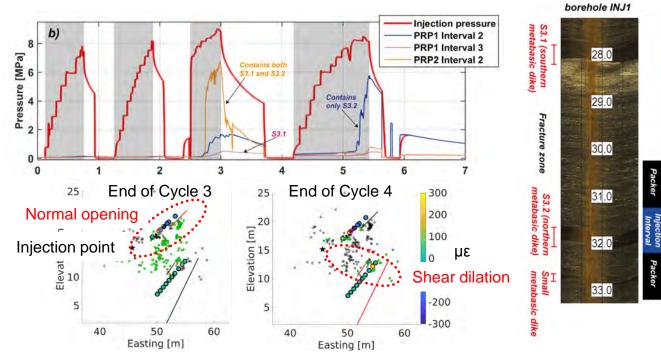


Example hydroshearing experiment: fracture opening



- Competing fracture opening observed
- Local stress transfer due to fracture opening

Example hydroshearing experiment: fracture opening



- Competing fracture opening observed
- Local stress transfer due to fracture opening
- Interplay between hydraulic fracturing and shearing