

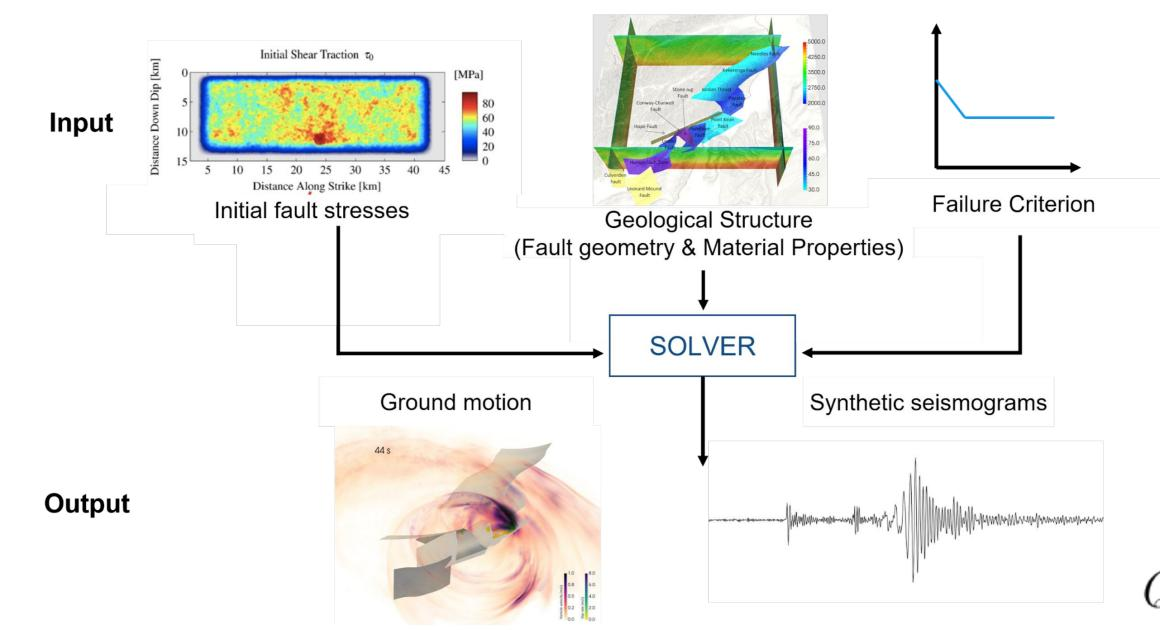
# Dynamic earthquake rupture modeling in fracture networks of geo reservoirs accounting for the effects of thermal pressurization



Sebastian Anger, Stephanie Wollherr, Alice-Agnes Gabriel sebastian.anger@geophysik.uni-muenchen.de

#### Introduction

The **presence of fractures** in geo-reservoirs, natural or man-made, is crucial to the economics of oil & gas production and geothermal-energy harvesting. Monitoring and controlling their properties and their growth is an important aspect of reservoir engineering. On the other hand, the related seismic hazard due to the (re-)**activation of these fractures**, and their ability to generate sizeable earthquakes, has received limited attention until recently. Earthquake faults **interact with fluids** in a variety of ways, through mechanisms that operate on **different space-time scales**. The relation between hydraulic properties of faults/fractures, dynamic changes of pore pressure, and the likelihood of inducing larger earthquakes, potentially through cascading failure of fractures, is largely unknown. The goal is to find the **likelihood of earthquake initiation** and the **maximum expected earthquake size** using physics based earthquake simulations



# Modelling Framework

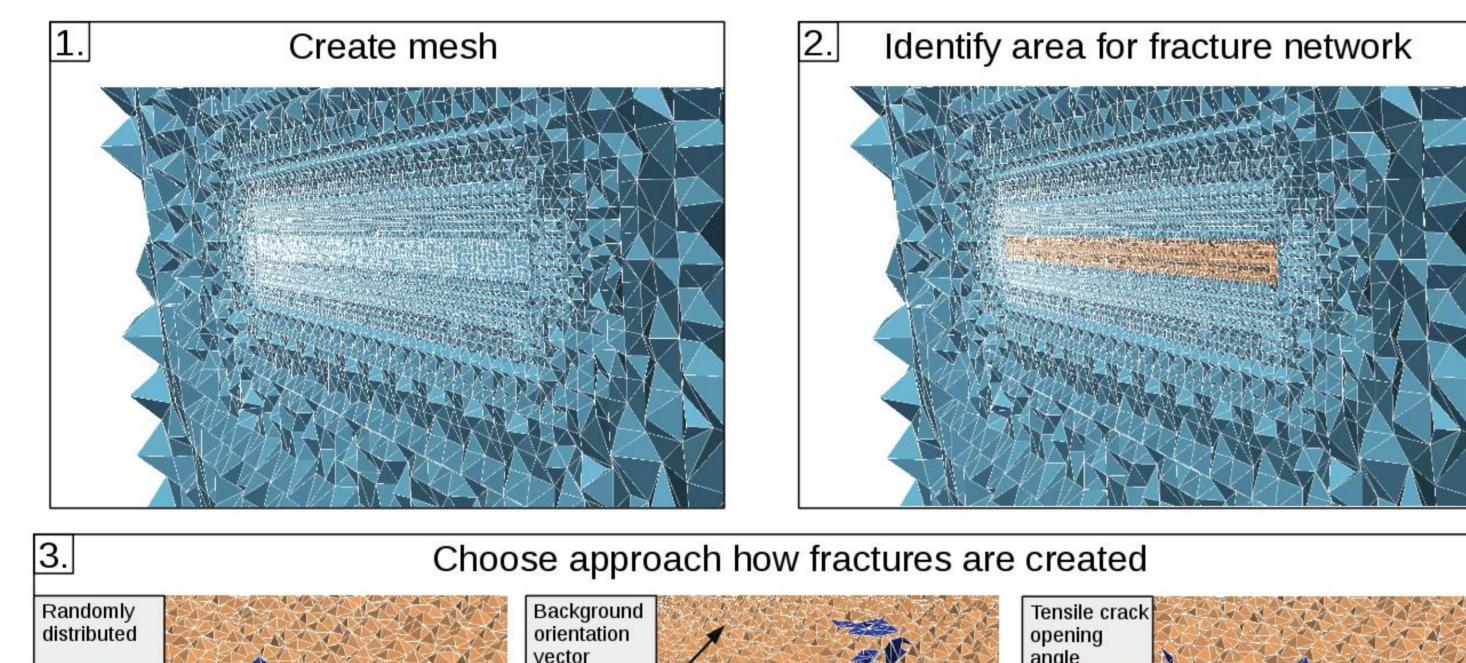
Recently developed realistic earthquake scenarios performed with **SeisSol** (www.seissol.org) shed new light on the fundamentals of earthquake physics and help to constrain source inversion and rupture imaging studies [1].

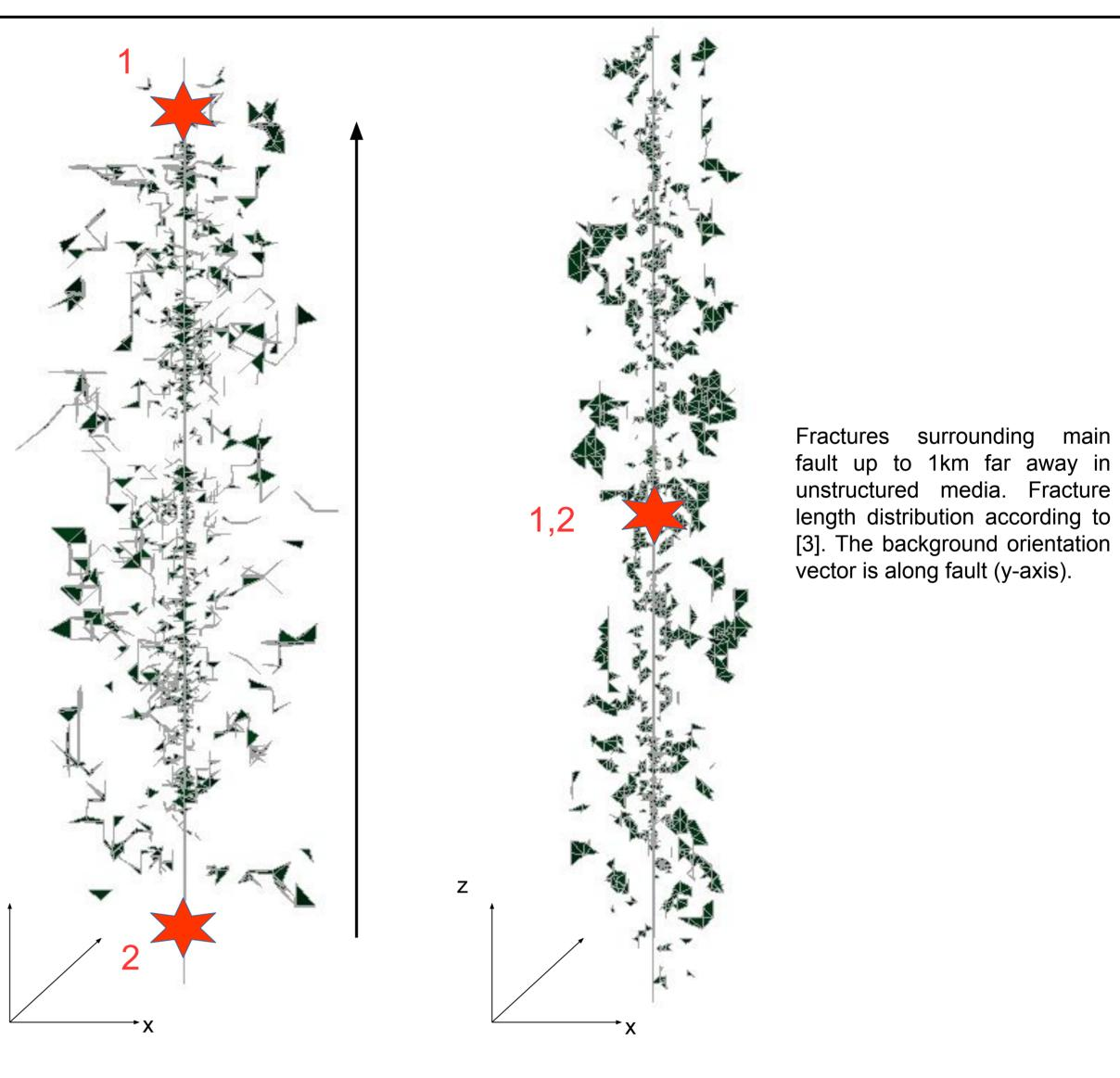
- open-source software package available at https://github.com/SeisSol/SeisSol
- arbitrary high-order derivative Discontinuous Galerkin method (ADER-DG), modal approach, elastic wave equation in velocity stress formulation (linear hyperbolic system):

$$\frac{\partial Q_p}{\partial t} = \vec{\nabla} \cdot (A_{pq}\vec{i} + B_{pq}\vec{j} + C_{pq}\vec{k})Q_q = 0$$
$$= (\sigma_{xx}, \sigma_{yy}, \sigma_{zz}, \sigma_{xy}, \sigma_{yz}, \sigma_{xz}, u, v, w)^T$$

### **Statistical Fracture Network**

Fault geometry has a strong influence on earthquake dynamics. Existing descriptions of **fracture network** characteristics are based on multi-well observations, outcrop mapping, seismic based fracture prediction and laboratory studies and reveal a vast degree of geometric complexity. Incorporating such structures with a sufficient degree of their complexity in computational models poses a major challenge for physics-based dynamic rupture simulations. We here use the **statistical nature** of fracture density in a novel, physics-based **Markov Chain** approach.





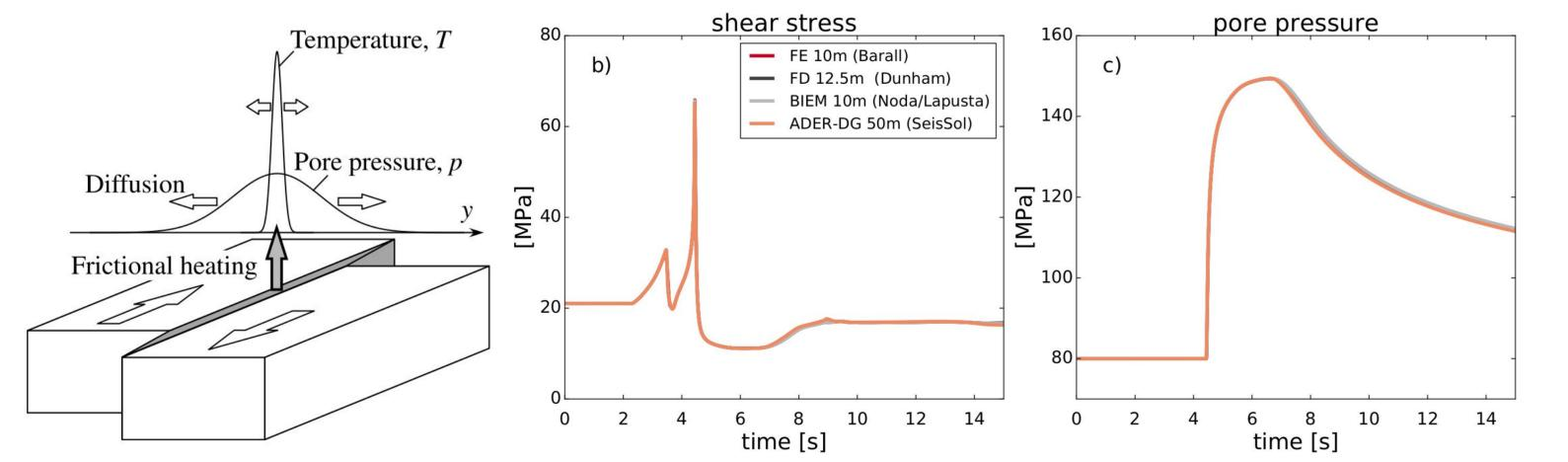
## **Thermal Pressurization**

#### We model the interaction of fluids and earthquake faults through thermal pressurization of pore fluids [5].

- We recently completed the first **2D-implementation** of thermal pressurization into a DG-based dynamic rupture solver using the spectral method [6, 7]

temperature pore pressure shear heating urce undrained  $\Delta p/\Delta T$ : specific heat = $\Lambda \alpha_{th}/\alpha_{hy} - \alpha_{th}$ )

- Our results show a sustained rupture due to thermal weakening
- Our results show a **strong reduction of effective normal stress** due to increased pore pressure, in excellent agreement with alternative dynamic rupture solver
- We will extend our implementation to 3D to incorporate realistic 3D setups



a) Sketch of the interplay of frictional heating and pore pressurization [7] b) Shear stress and c) pore pressure on one point of a 1D fault in a 2D domain (benchmark by the Southern California Earthquake Center). Note the excellent agreement of SeisSol with established Finite Element [9], Finite Difference [8] and Boundary Integral Methods [7].

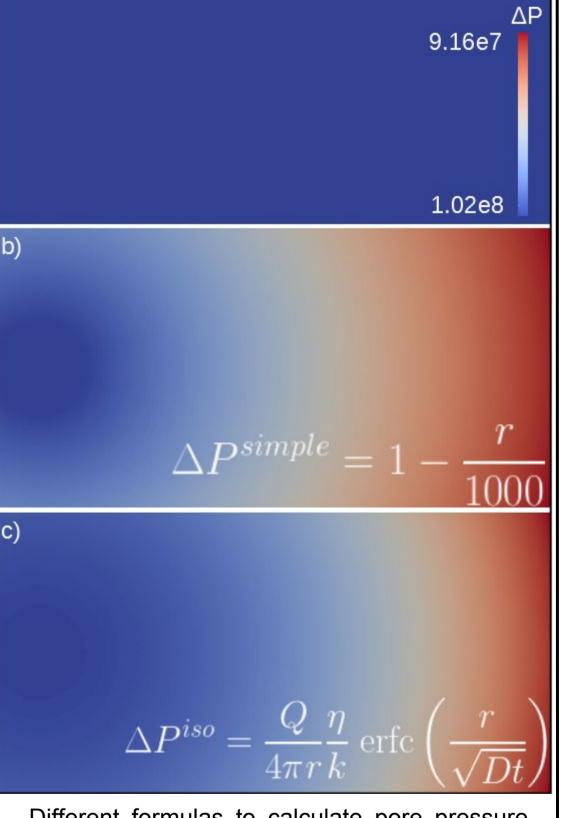
# **Model Setup**

We model the influence of pore pressure gradients on the fault due to injection. The **injection** of water takes place **at the nucleation point 1**.

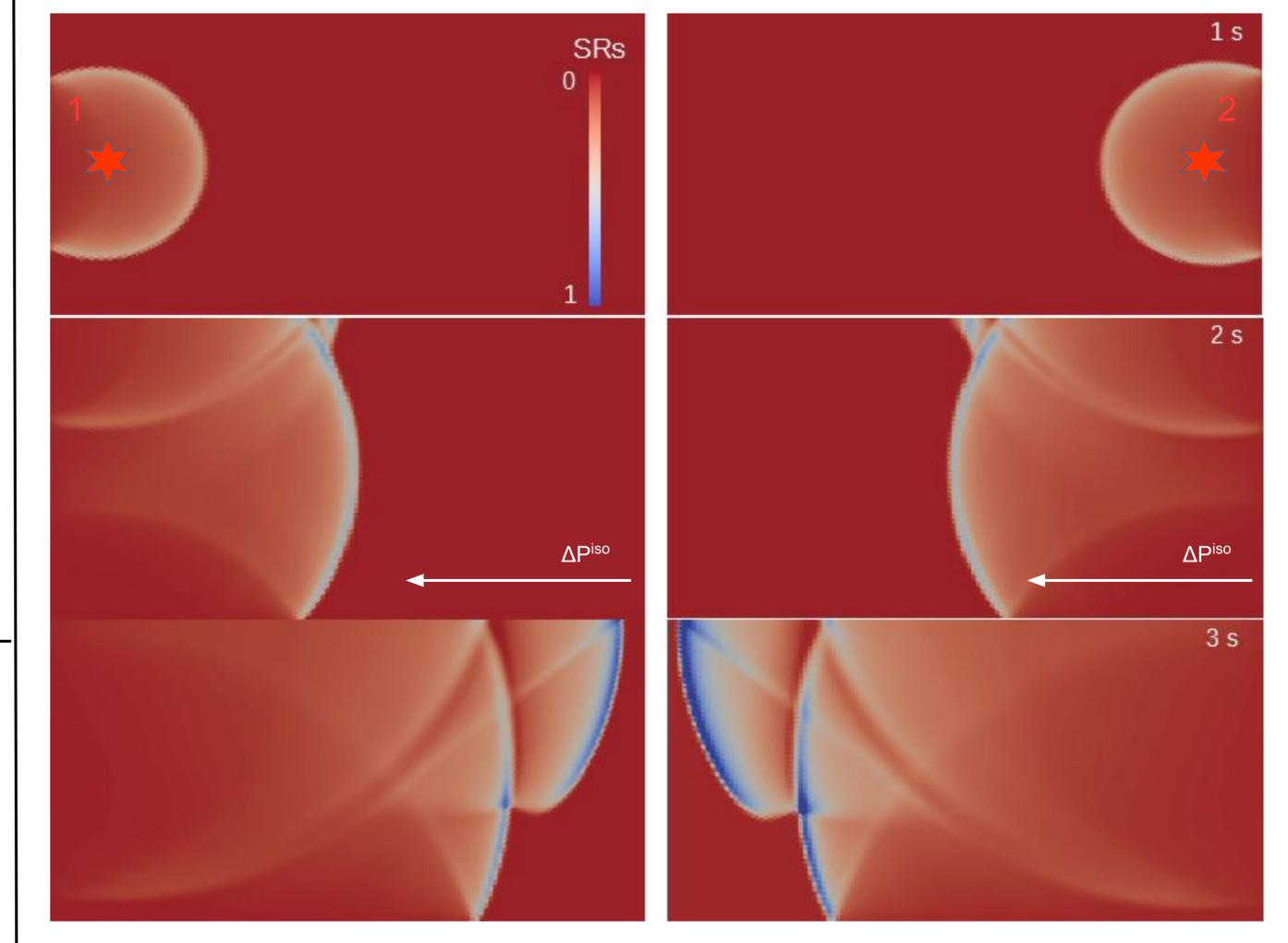
- Main fault dimensions: 12km x 6km
- Nucleation at red points (left or right)
- Fractures are **not** yet included
- Pore pressure gradient ΔP<sup>iso</sup> used [2]

Q	Fluid injection rate	80 kPa
η	Viscosity	10 <sup>18</sup> Pas
к	Permeability	10 <sup>-12</sup> m <sup>2</sup>
r	Distance from injection point	0 -12 km
D	Diffusivity	1 m²/s

- Our results show a **higher slip rate** towards injection point and the **rupture is accelerating** with increasing pore fluid pressure.
- The next step is to include fractures and the interaction of fluids (Thermal Pressurization). We want further extend this to different fault geometries (i.e. branching)

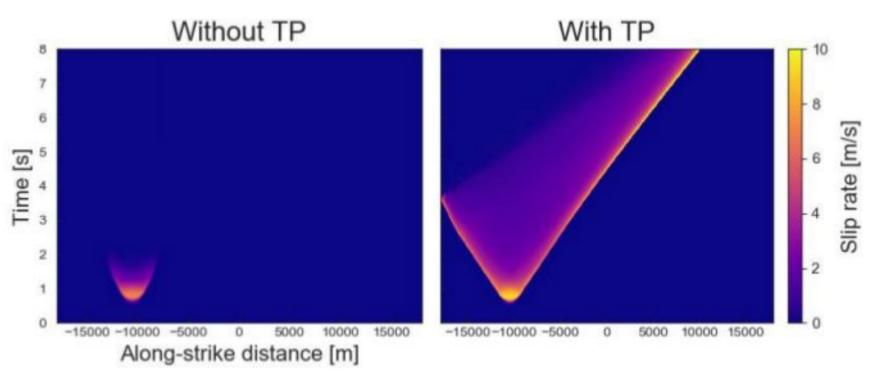


Different formulas to calculate pore pressure gradients. a) constant pore pressure, b) simple pore pressure gradient depending on nucleation size, and c) pore pressure solution in response to injection at a point source in an isotropic, 3D reservoir [3,4].



#### **Open questions:**

- Interconnectivity between fractures?
- Densification vs. fracture length?
- 3D observations available?
- Aspect ratio for fractures in georeservoir setting?
- Possible model setups?
- Directivity effects?



Effect of thermal weakening. Along-strike distance vs. Time with respect to slip rate along a 1D fault in a 2D domain (benchmark by the Southern California Earthquake Center).

#### References

[1] Wollherr et al. (2018): Off-fault plasticity in three-dimensional dynamic rupture simulations using a modal Discontinuous Galerkin method on unstructured meshes: implementation, verification and application, GJI [2] Chen et al. (2018): Temporal correlation between seismic moment and injection volume for an induced earthquake sequence in central Oklahoma. JGR [3] Rice & Cleary (1976): Some basic stress diffusion solutions for fluid-saturated elastic porous media with compressible constituents. Rev. Geophys. Space Phys [4] Rudnicki (1986): Fluid mass sources and point forces in linear elastic diffusive solids. Mech. Mater [5] Sibson (1973): Interaction between temperature and pore fluid pressure during earthquake faulting: A mechanism for partial or total stress relief, Nature [6] Wollherr et al. (2016): Realistic Physics for Dynamic Rupture Scenarios: The Example of the 1992 Landers Earthquake, AGU Abstract. [7] Noda & Lapusta (2010): Three-dimensional earthquake sequence simulations with evolving temperature and pore pressure due to shear heating: Effect of heterogeneous hydraulic diffusivity, JGR. [8] Dunham et al. (2011): Earthquake ruptures with strongly rate- weakening friction and off—fault plasticity, 2: Nonplanar faults, BSS. [9] Barall (2009): A grid-doubling finite-element technique for calculating dynamic three-dimensional spontaneous rupture on an earthquake fault, GJI.

